Two transiting hot Jupiters from the WASP survey: WASP-150b and WASP-176b

Benjamin F. Cooke , 1,2 Don Pollacco, 1,2 Y. Almleaky, 3,4 K. Barkaoui, 5,6 Z. Benkhaldoun, 6 James A. Blake, 1,2 François Bouchy, 7 Panos Boumis, 8 D. J. A. Brown, 1,2 Ivan Bruni, 9 A. Burdanov, 5 Andrew Collier Cameron, 10 Paul Chote, 1,2 A. Daassou, 6 Giuseppe D'ago, 11 Shweta Dalal, 12 Mario Damasso, 13 L. Delrez, 14 A. P. Doyle, 1 E. Ducrot, 5 M. Gillon, 5 G. Hébrard, 12 C. Hellier, 13 Thomas Henning, 15 E. Jehin, 16 Flavien Kiefer, 12 George W. King, 1,2 Alexios Liakos, 8 Théo Lopez, 17 Luigi Mancini, 18, 15, 13, 19 Rosemary Mardling, 20, 7 P. F. L. Maxted, 21 James McCormac, 1,2 C. Murray, 14 Louise D. Nielsen, 7 Hugh Osborn, 17, 22 E. Palle, 23, 24 Francesco Pepe, 7 F. J. Pozuelos, 5, 16 J. Prieto-Arranz, 23, 24 D. Queloz, 7, 14 Nicole Schanche, 10 Damien Ségransan, 7 Barry Smalley, 21 John Southworth, 21 S. Thompson, 14 Oliver Turner, 7 Stéphane Udry, 7 S. Velasco, 23, 24 Richard West, 1,2 and Pete Wheatley, 1,2

¹Department of Physics, University of Warwick, Gibbet Hill Road, Coventry CV4 7AL, UK ²Centre for Exoplanets and Habitability, University of Warwick, Gibbet Hill Road, Coventry CV4 7AL, UK ³Space and Astronomy Department, Faculty of Science, King Abdulaziz University, 21589 Jeddah, Saudi Arabia ⁴King Abdullah Centre for Crescent Observations and Astronomy, Makkah Clock, Mecca 24231, Saudi Arabia ⁵Astrobiology Research Unit, Université de Liège, Belgium ⁶Oukaimeden Observatory, High Energy Physics and Astrophysics Laboratory, Cadi Ayyad University, Marrakech, Morocco ⁷Observatoire astronomique de l'Université de Geneve, 51 ch. des Maillettes, 1290 Sauverny, Switzerland ⁸Institute for Astronomy, Astrophysics, Space Applications and Remote Sensing, National Observatory of Athens, 15236 Penteli, Greece ⁹INAF – Osservatorio Astronomico di Bologna, Via Ranzani 1, I-40127 Bologna, Italy ¹⁰Centre for Exoplanet Science, SUPA, School of Physics and Astronomy, University of St Andrews, North Haugh, St Andrews KY16 9SS, UK 11 Instituto de Astrofísica, Facultad de Física, Pontificia Universidad Católica de Chile, Av. Vicuña Mackenna 4860, 7820436 Macul, Santiago, Chile ¹²Institut dAstrophysique de Paris, UMR7095 CNRS, Universite Pierre & Marie Curie, 98bis boulevard Arago, 75014 Paris, France ¹³INAF – Osservatorio Astrofisico di Torino, via Osservatorio 20, I-10025, Pino Torinese, Italy ¹⁴Cavendish Laboratory, J J Thomson Avenue, Cambridge CB3 0HE, UK ¹⁵Max Planck Institute for Astronomy, Königstuhl 17, D-69117, Heidelberg, Germany ¹⁶Space sciences, Technologies and Astrophysics Research (STAR) Institute, Université de Liège, Belgium ¹⁷Aix Marseille Univ. CNRS, CNES, LAM, Marseille, France

18 Department of Physics, University of Rome Tor Vergata, Via della Ricerca Scientifica 1, I-00133, Rome, Italy
 19 International Institute for Advanced Scientific Studies (IIASS), Via G. Pellegrino 19, I-84019, Vietri sul Mare (SA), Italy
 20 School of Physics and Astronomy, Monash University, Victoria, 3800, Australia
 21 Astrophysics Group, Lennard-Jones Laboratories, Keele University, Staffordshire ST5 5BG, UK
 22 Center for Space and Habitability, University of Bern, Gesellschaftsstrasse 6, 3012 Bern, Switzerland
 23 Instituto de Astrofísica de Canarias (IAC), 38205 La Laguna, Tenerife, Spain
 24 Departamento de Astrofísica, Universidad de La Laguna (ULL), 38206 La Laguna, Tenerife, Spain

(Received June 1, 2019; Revised January 10, 2019; Accepted April 15, 2020)

Submitted to AJ

ABSTRACT

We report the discovery of two transiting exoplanets from the WASP survey, WASP-150b and WASP-176b. WASP-150b is an eccentric (e=0.38) hot Jupiter on a 5.6 day orbit around a V=12.03, F8 main-sequence host. The host star has a mass and radius of $1.4\,\mathrm{M}_\odot$ and $1.7\,\mathrm{R}_\odot$ respectively. WASP-150b has a mass and radius of $8.5\,\mathrm{M}_\mathrm{J}$ and $1.1\,\mathrm{R}_\mathrm{J}$, leading to a large planetary bulk density of $6.4\,\rho_\mathrm{J}$. WASP-150b is found to be $\sim 3\,\mathrm{Gyr}$ old, well below its circularisation timescale, supporting the eccentric nature of the planet. WASP-176b is a hot Jupiter planet on a 3.9 day orbit around a V=12.01, F9 sub-giant host. The host star has a mass and radius of $1.3\,\mathrm{M}_\odot$ and $1.9\,\mathrm{R}_\odot$. WASP-176b has a mass and radius of $0.86\,\mathrm{M}_\mathrm{J}$ and $1.5\,\mathrm{R}_\mathrm{J}$ respectively, leading to a planetary bulk density of $0.23\,\rho_\mathrm{J}$.

Corresponding author: Benjmain F. Cooke

b.cooke@warwick.ac.uk

Keywords: Planetary systems -- Stars: individual: WASP-150, WASP-176 - Techniques: photometric, radial velocities

1. INTRODUCTION

As of October 2019, over 4000 exoplanets have been verified¹. Of these planets, over 3000 have been discovered using the transit method. These results have shown that exoplanet populations are both very common and very diverse (Batalha 2014), with a wide range of system parameters found thus far. The transit discoveries have been made using both space-based surveys, for example Kepler/K2 (Borucki et al. 2010; Howell et al. 2014), and ground-based surveys, including WASP (Pollacco et al. 2006), HATNet/HATSouth (Bakos 2018), KELT (Pepper et al. 2007), TRAPPIST (Jehin et al. 2011) and NGTS (Wheatley et al. 2017). This field is expected to be expanded upon even further in the coming years with the yield of TESS (Ricker et al. 2015) and other future planned missions such as JWST (Gardner et al. 2006), PLATO (Rauer et al. 2016) and ARIEL (Pascale et al. 2018).

Within this sample of exoplanets lies the region corresponding to hot Jupiters. A type of planet noticeably absent from our own solar system, hot Jupiters are planets with masses comparable to Jupiter but with orbital periods on the order of days. Current estimates put the occurrence rate of giant planets within 5-10 au around FGK stars at 10-20% (Cumming et al. 2008; Mayor et al. 2011). Further detections and precise characterisations of hot Jupiter exoplanets will improve our ability to study this population using statistical methods, and hence allow for a better understanding of this unique type of planet.

Exoplanets are broadly characterised using a combination of the transit method (Henry et al. 2000; Charbonneau et al. 2000; Winn 2010) and radial velocity measurements. When combined these methods allow for the measurement of radius, mass and density which can lead to inferences of composition.

This paper discusses the discovery and characterisation of the transiting hot Jupiters WASP-150b and WASP-176b. Sections 2, 3 and 4 detail the WASP discovery, spectroscopic follow-up and photometric follow-up, respectively. Section 5 discusses the high-spatial-resolution follow-up of WASP-150. Section 6 outlines the analysis and derived parameters. Finally, section 7 summarises the discovery findings.

2. SUPERWASP DISCOVERY PHOTOMETRY

The WASP project (now decommissioned) was split into north and south facilities with telescopes located at the Isaac Newton Group (ING) at the Observatorio del Roque de los

Table 1. Photometric properties

Parameter	WASP-150	WASP-176
R.A.	17:37:03.14	20:54:44.94
Dec.	+53:01:16.4	+09:10:44.5
V	12.03	12.01
J	11.06	10.99
G	11.92	11.94

Muchachos, La Palma, Spain and at the South African Astronomical Observatory (SAAO), Sutherland, RSA respectively. Both facilities consisted of 8 Canon 200 mm f/1.8 lenses, each linked to an Andor e2v 2048 \times 2048 pixel CCD. Each camera had a total field of view of 7.8° \times 7.8° with a pixel scale of 13.7" (Pollacco et al. 2006).

For WASP-150, a total of 99 892 photometric data points were taken between 14 May 2004 and 4 August 2011. These data ranged across 38 transits. WASP-150b was flagged as a high priority candidate on 17 February 2014 and confirmed as a planet on 25 June 2015. Figure 1 shows the WASP discovery curve folded by the best fit period and binned to 10 minutes. Additionally we show the best fit transit model from our MCMC.

For WASP-176, a total of 23 082 photometric data points were taken between 26 May 2004 and 6 October 2010. These data ranged across 30 transits. WASP-176b was flagged as a high priority candidate on 12 February 2014 and confirmed as a planet on 23 January 2018. Figure 2 shows the WASP discovery curve folded by the best fit period and binned to 10 minutes. Additionally we show the best fit transit model from our MCMC.

The SuperWASP data were reduced using the standard SuperWASP pipeline as described in Pollacco et al. (2006). Analysis of the light curve was then carried out using the box least-squares (BLS) fit method, as in Kovács et al. (2002), and the SysRem detrending algorithm, described in Tamuz et al. (2005). The results of BLS searches on the detrended data are shown in Figures 1 and 2. The data were searched with a transit-search algorithm (Collier Cameron et al. 2007b) and flagged as belonging to a planetary candidate. System parameters were then estimated from catalogue data and a Monte Carlo simulation (Collier Cameron et al. 2006). These initial estimates produced a period of 5.644 days, a depth of 3.2 mmag and a width of 2.4106 hours for WASP-150b and a period of 3.899 days, a depth of 3.4 mmag and a width of 4.5292 hours for WASP-176b. Additional follow-up spectroscopy and photometry were then obtained to confirm and characterise the planets.

https://exoplanetarchive.ipac.caltech.edu/

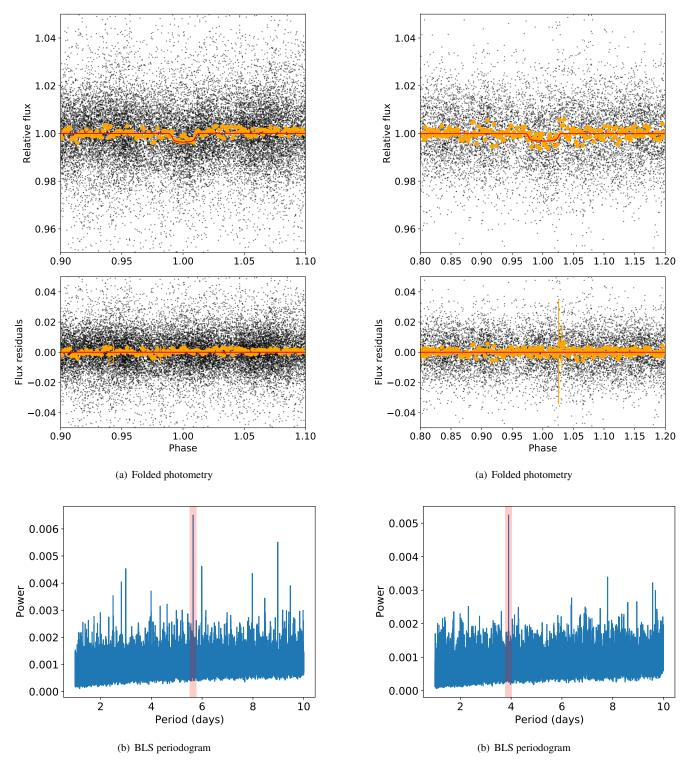


Figure 1. (a) *Upper panel*: Phase folded WASP data for WASP-150b binned to 10 minutes. Data are shown in orange with the best fit model derived from MCMC analysis shown in red. *Lower panel*: Residuals from MCMC fit.

(b) BLS periodogram of WASP photometry. The period from our MCMC analysis is highlighted.

Figure 2. (a) *Upper panel*: Phase folded WASP data for WASP-176b binned to 10 minutes. Data are shown in orange with the best fit model derived from MCMC analysis shown in red. *Lower panel*: Residuals from MCMC fit.

(b) BLS periodogram of WASP photometry. The period from our MCMC analysis is highlighted.

3. SPECTROSCOPIC FOLLOW-UP

3.1. WASP-150b

WASP-150 was observed with the SOPHIE spectrograph, first to establish the planetary nature of the transiting candidate, then to characterize the secured planet by measuring in particular its mass and orbital eccentricity. SOPHIE is dedicated to high-precision RV measurements at the 1.93 m telescope of the Haute-Provence Observatory (Perruchot et al. 2008; Bouchy et al. 2009) and is widely used for WASP follow-up (e.g. Collier Cameron et al. 2007a; Hébrard et al. 2013; Schanche et al. 2019). We used its High-Efficiency mode with a resolving power $R=40\,000$ and slow readout mode. We obtained 22 observations between May 2014 and April 2015. Depending on weather conditions, exposure times ranged between 8 and 33 minutes in order to maintain a signal-to-noise ratio as constant as possible among observations.

The spectra were extracted using the SOPHIE pipeline (Bouchy et al. 2009), and the radial velocities were measured through weighted cross-correlation with a numerical mask (Baranne et al. 1996; Pepe et al. 2002). They were corrected for the CCD charge transfer inefficiency (Bouchy et al. 2009), and their error bars were computed from the cross-correlation function (CCF) using the method presented by Boisse et al. (2010). The monitoring of constant stars revealed no significant instrumental drifts during the epochs of observation, and none of the spectra were significantly affected by any moonlight or other sky background pollution.

The resulting CCFs have full width at half maximum (FWHM) of 14.1 ± 0.1 km/s, and contrast that represents $\sim 14\%$ of the continuum. The lines are slightly broader than what is usually measured in High-Efficiency mode due to the stellar rotation of WASP-150 (we measured a projected rotational velocity $v \sin i_* = 8.3 \pm 1.0$ km/s from the parameters of the CCF using the calibration of Boisse et al. (2010)).

The RVs have uncertainties around 19 m/s. They show large variations in phase with the SuperWASP transit ephemeris for an eccentric orbit, and a semi-amplitudes of the order of 800 m/s. This would correspond to a companion in the massive-planet regime. The SOPHIE RVs are shown in Figure 3 with the best fit model and residuals from our MCMC analysis (see section 6.1.2). Data files can be found at https://github.com/BenCooke95/W150-W176.

Radial velocities measured using different stellar masks (F0, G2, K0, or K5) produce variations with similar amplitudes, so it is unlikely that these variations are produced by blend scenarios composed of stars of different spectral types. Similarly, the measured CCF bisector spans quantify possible shape variations of the spectral lines. They show a low dispersion of 27 m/s, which agrees with their expected accuracy and is tiny by comparison to the large RV variations.

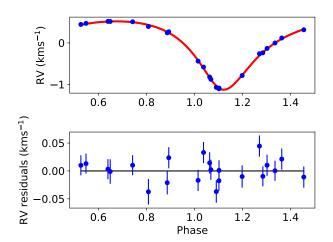


Figure 3. *Upper panel*: Phase folded SOPHIE radial velocity observations of WASP-150. Data are shown in blue with the best fit model derived from MCMC analysis shown in red. *Lower panel*: Residuals from RV fit.

We can thus conclude that the RV variations are not due to spectral-line profile changes attributable to blends or stellar activity, but rather to Doppler shifts due to a massive, eccentric planetary companion. Figure 4 shows the bisector spans.

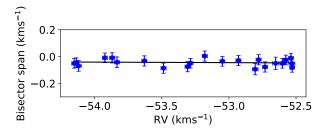


Figure 4. SOPHIE RV bisector span as a function of radial velocity for WASP-150. The solid black line shows the best weighted linear fit to the data. The lack of any significant gradient supports the assumption that the RV signal is produced by a planetary companion. The aspect ratio of the two axes is unity.

3.2. WASP-176b

High resolution spectroscopy for WASP-176 was performed with the CORALIE spectrograph (Queloz et al. 2000; Pepe et al. 2017) on the Swiss 1.2 m telescope at La Silla Observatory (Chile). In total we obtained 26 measurements between July 2014 and July 2018. RVs were computed with

the standard CORALIE data reduction pipeline by cross-correlating the spectra with a binary G2 mask (Pepe et al. 2002).

The reduced CORALIE data are displayed in Figure 5 along with the best fit model and residuals from our MCMC analysis (see section 6.2.2). Data files can be found at https://github.com/BenCooke95/W150-W176.

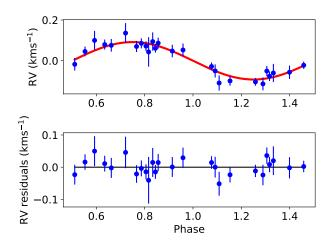


Figure 5. *Upper panel*: Phase folded CORALIE RV observations of WASP-176. Data are shown in blue with the best fit model derived from MCMC analysis shown in red.

Lower panel: Residuals from RV fit.

Additionally, the line bisector was analysed to ensure the observed signal was indeed from an orbiting body and not a blended binary (Queloz et al. 2001). Figure 6 shows the results of this analysis using the bisector velocity span as a function of RV. No significant correlation is seen (evidenced by the best fit linear slope). Thus, this analysis supports the detection of a planetary companion to WASP-176. Using the Grubbs test for outliers (Grubbs 1950) we found exactly one outlier at 95%. This point was removed before calculating the line bisector correlation.

4. PHOTOMETRIC FOLLOW-UP

4.1. WASP-150b

A number of telescopes were used to gather the necessary follow-up photometry for WASP-150b. These are summarised in Table 2 along with observation dates, photometric filters and transit notes. The following sections detail the follow-up. The lightcurves are shown in Figures 7 and 8. Data files can be found at https://github.com/BenCooke95/W150-W176.

4.1.1. IAC80

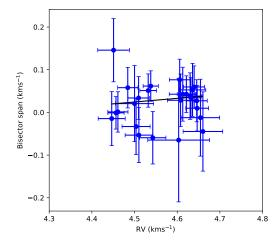


Figure 6. CORALIE RV bisector span as a function of radial velocity for WASP-176. The solid black line shows the best weighted linear fit to the data. The lack of any significant gradient supports the assumption that the RV signal is produced by a planetary companion. The aspect ratio of the two axes is unity.

A full transit of WASP-150b was observed on 7 July 2015 using the CAMELOT² (CAmara MEjorada Ligera del Observatorio del Teide) camera installed on the IAC80³ telescope at the Observatorio del Teide, Tenerife, Spain. CAMELOT contains a 2048×2048 back-illuminated e2v CCD, providing a field-of-view of 10.4' × 10.4', with a pixel scale of 0.304".

Data were reduced using standard routines of IRAF (Tody 1986, 1993). All images were bias and flat subtracted and differential photometry was carried out using IDL DAOPHOT-Type Photometry Procedures⁴ (Stetson 1987). Among the several stars appearing on the FOV of the camera, those showing less dispersion were selected to produce an average reference star and obtain the final light curve. We used a fixed aperture radius of 13 pixels, which minimised the RMS scatter in the out of transit data.

4.1.2. CAHA 1.23 m

The transit on 27 August 2015 was observed with the DLR-MKIII camera fed by the Zeiss 1.23 m CAHA telescope. During the observations the sky was clear besides a couple of intervals when some thin clouds passed in front of the target. The observations were carried out using the defocusing technique, which allowed the use of longer exposures compared to in focus observations, without the risk of saturation (Southworth et al. 2009).

The data reduction was performed using standard methods making use of the DEFOT pipeline (Southworth et al. 2009,

² http://vivaldi.ll.iac.es/OOCC/iac-managed-telescopes/iac80/camelot/

³ http://www.iac.es/OOCC/instrumentation/iac80/

⁴ https://idlastro.gsfc.nasa.gov/contents.html

Instrument	Date (night of)	Filter	No. points	Average cadence (s)	Comment
NITES	11/09/2014	None	599	26	Noisy egress
RISE	23/05/2015	V + R	14640	1	No pre-transit OOT
IAC80	07/07/2015	Johnson-Bessel B	230	75	Full transit observed
TCS	24/07/2015	Johnson-Cousins R	13500	1	Full transit observed
RISE	24/07/2015	V + R	12141	1	Missed egress
Cassini	27/08/2015	Johnson I	482	47	Full transit observed
CAHA	27/08/2015	Cousins I	421	46	Full transit observed

Table 2. Photometric follow-up of WASP-150

2014). In brief, each scientific image was calibrated using a master-bias and a master-flat. The fluxes detected from the target and comparison stars were then obtained via aperture photometry, selecting the aperture sizes that minimised the scatter of the light curves. A relative-flux light curve was then obtained for the target star relative to an optimally-weighted composite comparison star constructed from the light curves of comparison stars present in the same field of view, to account for atmospheric and instrumental changes occurring during the observations.

4.1.3. Cassini 1.52 m

On 27 August 2015 WASP-150b was simultaneously observed with the Cassini 1.52 m telescope at the Astronomical Observatory of Bologna in Loiano (Italy), thus performing the two-site observational strategy (Ciceri et al. 2013). The Cassini has a focal ratio of f/8, a focal length of 12 m, and is equipped with a back-illuminated CCD with 1300×1340 pixels and a pixel size of $20\,\mu\text{m}$. A focal reducer makes the telescope an f/5, so that its plate scale is 0.58'' pixel⁻¹ and the FOV is $13' \times 12.6'$. The autoguided observations were performed with the defocusing technique (to improve the photometric precision), though the level of defocusing was limited in order to avoid blending from a fainter star a few arcsec away. The data were reduced using the DEFOT code, as described in the preceding section.

4.1.4. *RISE*

Two partial transits of WASP-150b were observed on 23 May 2015 and 24 July 2015 with the RISE⁵ (Rapid Imaging Search for Exoplanets) optical camera, installed on the 2-meter robotic Liverpool Telescope (Steele et al. 2008; Gibson et al. 2008) at the Observatorio del Roque de los Muchachos, La Palma, Spain. The camera is a frame transfer e2v CCD of 1024×1024 pixels, which has a FOV of $9.2' \times 9.2'$.

Bias and flat reduced images were provided by the telescope pipeline. The light curves were extracted following the standard procedures described in section 4.1.1, using a

fixed aperture radii of 5.5 and 7 pixels, for the first and second night respectively.

4.1.5. TCS

On 24 July 2015, WASP-150b was simultaneously observed with the Telescopio Carlos Sánchez⁶ (TCS) a 1.52-metre telescope installed at the Observatorio del Teide, once again performing the two-site observational strategy (Ciceri et al. 2013). We used the WIDE FASTCAM camera, a 1024×1024 pixels EMCCD detector, coupled to an optical design (Murga et al. 2014) that is able to provide $\sim 8' \times 8'$ FOV. This camera provides small readout times and low electronic noise, which allow us to precisely measure exoplanet transit timings.

All images were bias and flat subtracted, and light curves were extracted using similar procedures to those described in section 4.1.1. In this case, a fixed radius aperture of 11.5 pixels was selected.

4.1.6. NITES

A transit of WASP-150b was obtained on 11 September 2014 using the Near Infra-red Transiting ExoplanetS telescope (NITES, McCormac et al. 2014) on La Palma. The data were reduced in Python using CCDPROC (Craig et al. 2015). A master bias, dark and flat was created using the standard process. Non-variable nearby comparison stars were selected by hand, and aperture photometry extracted using SEP (Barbary 2016; Bertin & Arnouts 1996).

4.1.7. TESS

The Transiting Exoplanet Survey Satellite (TESS, Ricker et al. 2015) observed WASP-150b during its northern hemisphere campaign. WASP-150b was observed in the full frame images of sectors 14 and 20. To account for the blending in the TESS lightcurve (TESS pixels are 21" square) this data was included with a variable dilution term in the MCMC modelling for WASP-150b. This light curve was extracted from the full frame images using Eleanor extraction pipeline (Feinstein et al. 2019) utilising the background subtraction and systematics removal packages.

⁵ https://telescope.livjm.ac.uk/TelInst/Inst/RISE/

⁶ http://www.iac.es/OOCC/instrumentation/telescopio-carlos-sanchez/

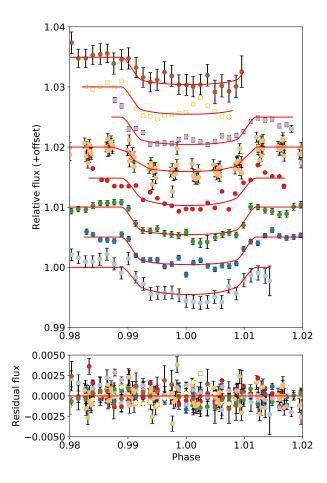


Figure 7. *Upper panel:* Individual WASP-150 lightcurves binned to 10 minutes (TESS data are left unbinned). From top down the light curves are from NITES, RISE, RISE, TESS, TCS, Cassini, CAHA and IAC80. The red curves show the best fit from MCMC. *Lower panel:* Best fit residuals coloured as in the upper panel.

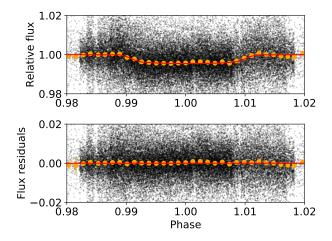


Figure 8. *Upper panel:* Combined photometry data for WASP-150 binned to 10 minutes and including best fit from MCMC. *Lower panel:* MCMC fit residuals.

4.2. WASP-176b

To gather the necessary follow-up photometry for WASP-176b, a number of telescopes were used. These are summarised in Table 3 along with observation dates, photometric filters and transit notes. The following sections detail the follow-up. The lightcurves are shown in Figures 9 and 10. Data files can be found at https://github.com/BenCooke95/W150-W176.

4.2.1. Cassini 1.52 m

A partial transit of WASP-176b was recorded with the Cassini 1.52 m telescope on 30 June 2018. Unfortunately, cloud prevented observing the start of the transit. The observations were performed by defocusing the telescope for improving the photometric precision and using autoguiding. The data were reduced as discussed in Section 4.1.3. We detrended the light curve to remove slow instrumental and astrophysical trends, by fitting a straight line to the out-of-transit data.

4.2.2. NITES

A total of 2 transits were obtained using NITES (McCormac et al. 2014) on La Palma. The data were reduced in Python using ccdproc (Craig et al. 2015). A master bias, dark and flat were created using the standard process on each night. Twenty one images of each type were used for the master calibration frames. Non-variable nearby comparison stars were selected by hand, and aperture photometry extracted using sep (Barbary 2016; Bertin & Arnouts 1996). The aperture photometry radii were chosen to minimise the dispersion in the data points out of transit.

4.2.3. RISE-2

WASP-176 was observed with RISE-2 mounted on the 2.3 m telescope situated at Helmos observatory in Greece. RISE-2 has a CCD size of $1K\times1K$ with a pixel scale of 0.51'' and a field of view of $9'\times9'$ (Boumis et al. 2010). The data were reduced using master bias and flat frames, created using the standard process on each night. Non-variable nearby comparison stars were selected by hand and aperture photometry extracted using SEP (Barbary 2016; Bertin & Arnouts 1996). The aperture photometry radii were chosen to minimise the dispersion in the data points out of transit.

4.2.4. TRAPPIST

TRAPPIST-North (Gillon et al. 2017; Barkaoui et al. 2019) observed one full transit of WASP-176b on 26 June 2018. TRAPPIST-North is a 60 cm robotic telescope installed in spring 2016 at Oukaimeden Observatory in Morocco. TRAPPIST-North is a northern twin of TRAPPIST-South (Jehin et al. 2011; Gillon et al. 2011). TRAPPIST-North has an f/8 Ritchey-Chretien optical design. It is

Instrument	Date (night of)	Filter	No. points	Average cadence (s)	Comment
SPECULOOS-Io	14/06/2018	Sloan z'	1127	21	Missed egress
TRAPPIST-North	26/06/2018	I + z	708	28	Full but no out of transit (meridian flip)
Cassini	30/06/2018	Johnson V	123	119	Missed ingress (cloud)
NITES	04/08/2018	Johnson-Bessel R	340	32	Missed ingress
NITES	08/08/2018	Johnson-Bessel I	676	32	Missed egress
RISE-2	24/09/2018	V + R	1929	11	Missed ingress

Table 3. Photometric follow-up of WASP-176

equipped with a thermoelectrically-cooled 2048×2048 deep-depletion Andor iKon-L CCD camera that has a pixel size of $13.5\,\mu\text{m}$, which translates into a 0.60'' pixel⁻¹ image scale and a field of view of $19.8' \times 19.8'$. Data reduction consisted of standard calibration steps (bias, dark and flat-field corrections) and subsequent aperture photometry using IRAF/DAOPHOT (Tody 1986). Extraction of fluxes of selected stars using aperture photometry was performed with IRAF/DAOPHOT (as described in Gillon et al. 2013).

During the TRAPPIST-North observations of WASP-176 the telescope underwent a meridian flip at JD 2458296.6355. To counter this problem the pre- and post-meridian flip data are treated separately.

4.2.5. SPECULOOS

One partial transit of WASP-176b was observed with SPECULOOS-Io, one of the four telescopes of the SPECULOOS-South facility (Gillon 2018; Delrez et al. 2018; Burdanov et al. 2018; Jehin et al. 2018), which is located at ESO Paranal Observatory (Chile). Each telescope is a robotic Ritchey-Chretien (f/8) telescope of 1m diameter. They are equipped with Andor iKon-L Peltier-cooled deeply depleted $2K\times2K$ CCD cameras, with good sensitivities in the very-near-infrared up to $1\,\mu$ m. The field of view of each telescope is $12'\times12'$ and the pixel scale is 0.35'' pixel⁻¹. The calibration and photometric reduction of the data were performed as described in Gillon et al. (2013).

5. HIGH-SPATIAL-RESOLUTION FOLLOW-UP

WASP-150 was observed on four occasions: 15 November 2015, 9 March 2016, 10 March 2016 and 6 May 2016; using the FastCam camera (Oscoz et al. 2008) installed on the 1.52 m Telescopio Carlos Sánchez (TCS) located at the Observatorio del Teide, Tenerife, Spain. FastCam is a EMCCD camera with 512×512 pixels, with a physical pixel size of $16\,\mu\text{m}$, which makes a FOV of $21.2'' \times 21.2''$. Thanks to the very low noise and fast readout speed of the EMCCD array, this camera is appropriate for Lucky Imaging (LI) observations.

During each of the four observing nights, 10 000 individual frames of WASP-150 were collected in the Johnson-Cousins *I* filter, except on the 15 November 2015 night, for which

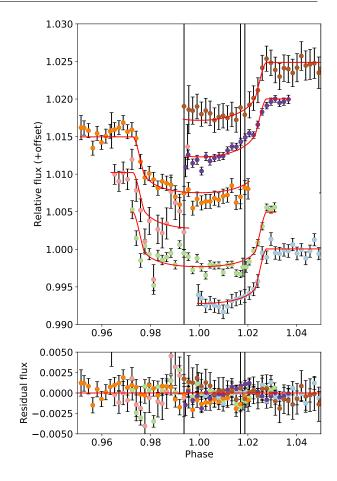


Figure 9. *Upper panel*: Individual WASP-176 lightcurves binned to 10 minutes. From top down the light curves are from NITES, TRAPPIST, NITES, SPECULOOS, Cassini and RISE2. The red curves show the best fit from MCMC.

Lower panel: Best fit residuals coloured as in the upper panel.

clear filter was used due to the dusty weather conditions (*calima*). Each individual frame had an exposure time of 50 ms. In total, 500 seconds and 1 500 seconds of data were gathered of WASP-150, with the clear and *I*-band filters, respectively.

Using the FastCam dedicated software developed at the Universidad Politécnica de Cartagena (Labadie et al. 2010; Jódar et al. 2013), each individual frame was bias-subtracted, aligned and co-added and then processed in order to construct

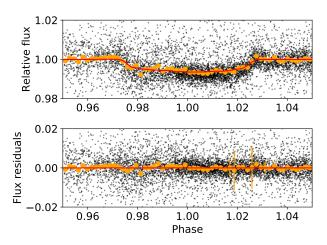


Figure 10. *Upper panel*: Combined photometry data for WASP-176 binned to 10 minutes and including best fit from MCMC. *Lower panel*: MCMC fit residuals.

a high resolution, long-exposure image. For each night's data set, we took a high resolution image constructed by coaddition of the best 30% of images, thus making a 150 seconds total exposure time. No close companion was detected, only a $\Delta m_I = 2.17 \pm 0.03$ mag fainter star at a distance of 10.58 ± 0.05 arcsec. Figure 11 shows the contrast light curve that was computed based on the scatter within the annulus as a function of angular separation from the target centroid (see, e.g., Gauza et al. 2015).

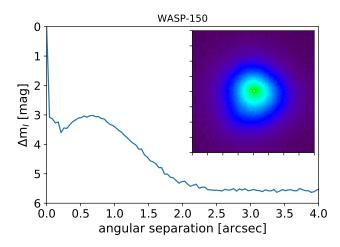


Figure 11. I-band magnitude contrast as a function of angular separation up to 4.0" of WASP-150. The solid line indicate the 5- σ detection limit for primary star. The inset shows the 2.0×2.0" combined image of WASP-150. North is up and East is left.

6. RESULTS

6.1. WASP-150b

6.1.1. Stellar parameters

Table 4. Stellar parameters from spectral analysis

Parameter (unit)	WASP-150	WASP-176
Spectral type	F8	F9
T_{eff} (K)	6250 ± 80	6100 ± 100
$\log g$	4.23 ± 0.13	4.0 ± 0.2
[Fe/H]	0.18 ± 0.11	0.15 ± 0.08
$v \sin i \text{ (kms}^{-1}\text{)}$	8.82 ± 0.95^{a}	3.8 ± 1.0^{b}

^a Assuming a microturbulance of $0.78 \pm 0.05 \text{ kms}^{-1}$ from Doyle et al. (2013) calibration.

Table 5. Stellar parameters from Gaia DR2

Parameter (unit)	WASP-150	WASP-176
Parallax (mas)	1.865 ± 0.020	1.731 ± 0.036
Distance (pc)	536 ± 6	578 ± 12
PM R.A. (mas yr ⁻¹)	-4.289 ± 0.041	-6.192 ± 0.064
PM Dec. (mas yr ⁻¹)	7.000 ± 0.040	-4.954 ± 0.062
$T_{eff}\left(\mathbf{K}\right)$	6093^{+188}_{-70}	5902^{+20}_{-36}
$R_{\star} (\mathrm{R}_{\odot})$	$1.706^{+0.040}_{-0.101}$	$1.945^{+0.024}_{-0.013}$
L_{\star} (L _O)	$3.616 \pm 0.0.073$	4.136 ± 0.130

Table 6. Stellar properties from BAGEMASS

Parameter (unit)	WASP-150	WASP-176
Mass (M _☉)	1.346 ± 0.029	1.270 ± 0.025
τ_{iso} (Gyr)	2.950 ± 0.229	4.810 ± 0.191
$[Fe/H]_{init}$	0.204 ± 0.079	0.215 ± 0.069

To determine the stellar parameters of WASP-150 a spectral analysis of the SOPHIE spectra was carried out. The results of this analysis are shown in Table 4.

Additionally, the second data release of Gaia (Gaia Collaboration et al. 2016, 2018) provided some stellar parameters presented in Table 5. Gaia was also searched for close companions of WASP-150. No significant companion was found.

The open-source stellar modelling code BAGEMASS (Maxted et al. 2015) was then used to estimate the age and mass of WASP-150. BAGEMASS uses the GARSTEC stellar evolution code (Weiss & Schlattl 2008) to calculate model grids of individual stars. A Bayesian method then samples the posterior distributions on mass and age. The results of this analysis are presented in Table 6.

The best-fit evolutionary track and isochrone produced from the BAGEMASS analysis are shown in Figure 12 along with the 1σ uncertainties. This plot also includes the posterior dis-

^b Assuming a macroturbulance of 5.1±0.7 kms⁻¹ from Doyle et al. (2013) calibration.

⁷ https://sourceforge.net/projects/bagemass/

tribution produced by the EXOFASTv2 analysis (see section 6.1.2).

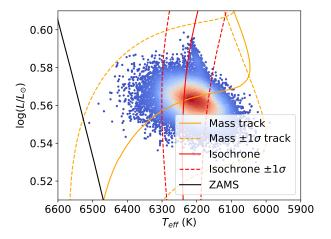


Figure 12. BAGEMASS analysis of WASP-150. The black line shows the Zero Age Main Sequence (ZAMS). The orange line shows the best fit mass track with the dotted lines showing the $\pm 1\sigma$ mass tracks. The red line shows the isochrone relating to the best fit age with the dotted lines showing the $\pm 1\sigma$ isochrones. Finally the density of EXOFASTv2 samples is shown in the colour scale of the plotted posterior distribution.

Figure 12 includes a small collection of points above the main area of convergence. These data are not affected by increasing the run-time of the MCMC analysis or by increasing the burn-in period thus we do not believe them to be an artefact of unfinished fitting. However, since the significance of this region is $\lesssim 10$ times lower than the peak we do not find it impactful.

6.1.2. EXOFASTv2 analysis

To perform simultaneous fitting of the SuperWASP detection, the SOPHIE RVs and the follow-up photometry we used the fitting code EXOFASTv2 (Eastman 2017; Eastman et al. 2019). This tool is designed to fit all the available data and ensure consistency between derived stellar and planetary parameters. EXOFASTv2 explores the given parameter space through a differential evolution Markov chain method using 30 000 steps. We use the Gelman-Rubin statistic (Gelman et al. 2003) to check the mixing of the chains as proposed by Ford (2006). We fit a total of 50 free parameters, these are the parameters presented in Table 7 as well as limb darkening parameters for each band used and offset baselines and variances to account for any errors in normalisation.

For the EXOFASTv2 input parameters we take period and epoch from the initial SuperWASP discovery photometry. Metallicity and effective temperature are taken from the results of spectroscopic analysis. Additionally, we use stellar radius and luminosity as well as parallax and dis-

tance from Gaia DR2. Finally we impose a prior on the V-band extinction from Schlegel et al. (1998) and Schlafly & Finkbeiner (2011) which are used to model the stellar properties through SED fitting. Within EXOFASTv2 we use the MESA Isochrones and Stellar Tracks (MIST, Dotter 2016; Choi et al. 2016) to model the star. This produces an age of 2.18^{+0.58}_{-0.65} Gyr, which is in reasonable agreement with the BAGEMASS age in Table 6. The best fit values, along with uncertainties, are presented in Table 7.

6.2. WASP-176b

6.2.1. Stellar parameters

Similar to WASP-150, the stellar parameters of WASP-176 are calculated via a spectral analysis of the CORALIE spectra. The results of this analysis are shown in Table 4.

Once again, the second data release of Gaia (Gaia Collaboration et al. 2016, 2018) provided some additional stellar parameters presented in Table 5. Gaia was also searched for close companions of WASP-176.

To determine the age of WASP-176 we again ran BAGEMASS and show the results in Table 6.

The best-fit evolutionary track and isochrone produced from the BAGEMASS analysis are shown in Figure 13 along with the 1σ uncertainties. This plot also includes the posterior distribution produced by the MCMC analysis (see section 6.2.2).

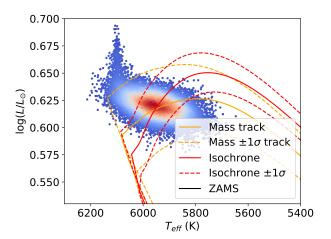


Figure 13. BAGEMASS analysis of WASP-176. The black line shows the Zero Age Main Sequence (ZAMS). The orange line shows the best fit mass track with the dotted lines showing the $\pm 1\sigma$ mass tracks. The red line shows the isochrone relating to the best fit age with the dotted lines showing the $\pm 1\sigma$ isochrones. Finally the density of MCMC samples is shown in the colour scale of the plotted posterior distribution.

Once again we see that Figure 13 includes a few points above the main peak. As before we find that these data are not affected by increasing the run-time of the MCMC analy-

sis or by increasing the burn-in period so, again, we do not believe them to be an artefact of unconverged fitting. Since the significance of this region is ~ 10 times lower than the peak we do not find it impactful.

6.2.2. EXOFASTv2 analysis

As for WASP-150b we once again use EXOFASTv2 to derive the quoted parameters for WASP-176b. We use the same number of steps, 30 000, and utilise the Gelman-Rubin statistic to check the mixing of the chains. We fit 43 free parameters, these are the parameters presented in Table 7 as well as limb darkening parameters for each band used and offset baselines and variances to account for any errors in normalisation. In the same way as for WASP-150b we take the EXOFASTv2 input parameters from a combination of the WASP discovery photometry (period and epoch), spectroscopic analysis (metallicity and effective temperature) and Gaia DR2 (stellar radius, luminosity, parallax and distance). Additionally we impose a V-band extinction prior from Schlegel et al. (1998) and Schlafly & Finkbeiner (2011). We use the MESA Isochrones and Stellar Tracks (MIST, Dotter 2016; Choi et al. 2016) to model the star. This produces an age of $3.69_{-0.83}^{+1.9}$ Gyr, which is in good agreement with the BAGEMASS age in Table 6. The best fit values, along with uncertainties, are presented in Table 7.

The WASP-176b analysis was first conducted allowing for an eccentric orbit. This resulted in $\chi^2_{ecc} = 11.423$ Repeating the analysis, this time forcing a circular orbit gives $\chi^2_{circ} = 11.358$. Since the discrepancy between these values is negligible it was decided there was insufficient evidence to support eccentricity and thus a circular orbit was assumed.

7. DISCUSSION AND CONCLUSIONS

7.1. WASP-150b

WASP-150b is a high density hot Jupiter on a $5.644207^{+0.000003}_{-0.000004}$ day orbit around its F8 host. With a mass of of $8.46^{+0.28}_{-0.2}$ M_J and a radius of $1.07^{+0.024}_{-0.025}$ R_J WASP-150b has a density of $6.44^{+0.50}_{-0.47}$ $\rho_{\rm J}$ placing it amongst the highest density planets known. Figure 14 shows a plot of all the confirmed exoplanets from the NASA exoplanet archive with radius and mass known to an accuracy of $\leq 10\%$ and periods of ≤ 10 days. Though large, this density is in line with expectations based on the planets mass (Chabrier et al. 2009).

WASP-150b is also relatively eccentric ($e = 0.3775^{+0.0038}_{-0.0029}$). Using equation (3) from Adams & Laughlin (2006) (and assuming $Q_p \sim 10^5$) we see that the approximate circularisation time-scale for this system is ~ 5 Gyr. Our analysis of this system gives the age of this star as 2.950 ± 0.229 Gyr, well below the circularisation time-scale, showing that the eccentricity is compatible with the other system parameters. On top of this it has been shown that more massive planets are more inclined to larger eccentricities (Ribas & Miralda-

Table 7. System parameters from MCMC analysis

Parameter (unit)	WASP-150b	WASP-176b
T_0 (HJD)	$7217.2614^{+0.0004}_{-0.0004}$	8234.1771+0.0007 -0.0007
P (days)	$5.644207^{+0.000003}_{-0.000004}$	$3.899052^{+0.000005}_{-0.000005}$
ΔF	$0.0044^{+0.0001}_{-0.0001}$	$0.0064^{+0.0002}_{-0.0002}$
T_{14} (days)	$0.1299^{+0.001}_{-0.0015}$	$0.2147^{+0.0021}_{-0.0019}$
b	$0.758^{+0.011}_{-0.014}$	$0.347^{+0.098}_{-0.12}$
<i>i</i> (°)	$84.01^{+0.25}_{-0.2}$	$86.7^{+1.3}_{-1.1}$
e	$0.3775^{+0.0038}_{-0.0029}$	0.0 (Fixed)
$M_{\star}~({ m M}_{\odot})$	$1.394^{+0.07}_{-0.049}$	$1.345^{+0.08}_{-0.13}$
R_{\star} (R _{\odot})	$1.651^{+0.024}_{-0.03}$	$1.925^{+0.047}_{-0.044}$
$ ho_{\star}\left(ho_{\odot} ight)$	$0.439^{+0.032}_{-0.025}$	$0.263^{+0.03}_{-0.032}$
$\log g_{\star}$ (cgs)	$4.147^{+0.027}_{-0.02}$	$3.995^{+0.037}_{-0.053}$
T_{eff} (K)	$6218.0^{+49.0}_{-45.0}$	$5941.0^{+77.0}_{-79.0}$
[Fe/H]	$0.156^{+0.1}_{-0.089}$	$0.164^{+0.081}_{-0.082}$
$M_{pl}\left(\mathrm{M_{J}}\right)$	$8.46^{+0.28}_{-0.2}$	$0.855^{+0.072}_{-0.069}$
$R_{pl}\left(\mathrm{R_{J}}\right)$	$1.07^{+0.024}_{-0.025}$	$1.505^{+0.05}_{-0.045}$
$ ho_{pl}\left(ho_{ m J} ight)$	$6.44^{+0.50}_{-0.47}$	$0.234^{+0.032}_{-0.032}$
$\log g_{pl}$ (cgs)	$4.263^{+0.024}_{-0.023}$	$2.972^{+0.047}_{-0.053}$
$T_{pl}\left(\mathbf{K}\right)$	$1460.0^{+11.0}_{-11.0}$	$1721.0^{+28.0}_{-21.0}$
a (AU)	$0.0694^{+0.0011}_{-0.0008}$	$0.0535^{+0.001}_{-0.0019}$

Escudé 2007) although their origin is still an open question. Additionally, we can use a simple scaling relation to predict the main-sequence lifetime of WASP-150. The following relation, $t_{MS} = t_{MS,\odot} (M/M_\odot)^{-2.5}$, where $t_{MS,\odot}$ is the main-sequence lifetime of the sun (~10 Gyr), predicts the main-sequence lifetime of WASP-176 as ~4.3 Gyr, much longer than its estimated age.

For some examples of comparable high-mass, hot Jupiters in eccentric orbits see WASP-8b ($2.2\,\mathrm{M_J}$, e=0.31; Queloz et al. 2010), Kepler-75 ($9.9\,\mathrm{M_J}$, e=0.57; Hébrard et al. 2013), WASP-162b ($5.2\,\mathrm{M_J}$, e=0.43; Hellier et al. 2018) and HAT-P-2b ($8.74\,\mathrm{M_J}$, e=0.52; Bakos et al. 2007). HAT-P-2b was the the first exoplanet discovered in this class and has

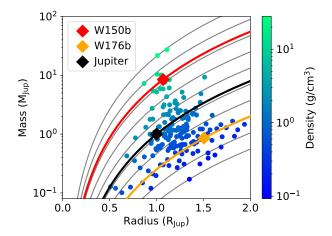


Figure 14. Scatter plot of all confirmed exoplanets from the NASA exoplanet archive with radius and mass known to an accuracy of $\leq 10\%$ and periods of ≤ 10 days. The points are then coloured by density in cgs units. WASP-150b is shown as a red diamond and Jupiter is shown as a black diamond for reference (WASP-176b is shown as an orange diamond). The plot also includes lines of constant density to guide the eye.

been extensively studied in regards to planet-star interactions. The large mass and eccentricity of WASP-150b, coupled with its high eccentricity, make it an interesting addition to similar studies (Cébron et al. 2013; Salz et al. 2016; de Wit et al. 2017). In particular the short period of this system allows for the collection of entire phase curves which will enable studies of the evolution of the planetary flux as a function of orbital phase (Lewis et al. 2013). Additionally, the eccentricity means that the planet cannot rotate synchronously. Thus the atmosphere should display time-dependent effects such as atmospheric radiative time constants and tidal luminosities (Laughlin & Lissauer 2015). Future studies may even be able to detect the manifestation of time-dependent storms (Laughlin et al. 2009).

7.2. WASP-176b

WASP-176b is a slightly inflated hot Jupiter orbiting an F9 host star on a $3.899052^{+0.000005}_{-0.000005}$ day orbit. The MCMC best-fit results presented here give a planetary mass of $0.855^{+0.072}_{-0.069}$ M_J and a planetary radius of $1.505^{+0.05}_{-0.045}$ R_J leading to a density of $0.234^{+0.032}_{-0.032}$ $\rho_{\rm J}$. Using the same scaling relation as above predicts the main-sequence lifetime of WASP-176 as ~4.77 Gyr. Using the isochronal age estimated in section 6.2.1 indicates that the star has evolved past the end of its main-sequence life. This comparison, combined with the stellar surface gravity and density given in Table 7 indicates that the host is a sub-giant. This is further supported by its location on the HR diagram as seen in Figure 13. The planetary radius found here is approximately 25% larger than expected

for a coreless planet, when predicted using the planetary evolution models from Fortney et al. (2007).

WASP-176b is similar to other hot Jupiters (WASP-54b: Faedi et al. (2013); WASP-78b and WASP-79b: Smalley et al. (2012); WASP142b: Hellier et al. (2016); WASP-136b: Lam et al. (2016)) in that it receives stronger irradiation from its F-type host than it would from a G-type star, thus leading to inflation. Based on this increased radiation we suggest that the inflation mechanism behind WASP-176b may be due to the deposit of stellar irradiation into the planetary core, consistent with the Class I model presented in Lopez & Fortney (2016). If so, then this planet may have experienced increasing inflation as its host moved off the main sequence. However this is only a possible solution, additional characterisation may give more information to this end.

WASP-176b is a potential target for atmospheric characterisation via transmission spectroscopy due to its low density and high equilibrium temperature. If we assume an atmosphere similar in composition to Jupiter ($\mu = 2.2u$, where $u = 1.66 \times 10^{-27}$ kg is the atomic mass unit) then the scale height is found to be $H = k_B T/\mu g \sim 500$ km which is smaller, but comparable, to values seen in recent successful atmospheric retrievals (Kirk et al. 2019). However, with a magnitude of only V=12.01, the follow-up would be a significant challenge.

ACKNOWLEDGMENTS

We thank the anonymous referee for their helpful com-BFC acknowledges a departmental scholarship from the University of Warwick. DP acknowledges support through a Merit Award from The Royal Society and from the Science and Technology Facilities Council (STFC) ST/P000495/1. MG and EJ are F.R.S.-FNRS Senior Research Associates. KB acknowledges support from the Erasmus+ programme. LD received support from the Gruber Foundation Fellowship. The research leading to these results has received funding from the European Research Council under the FP/2007-2013 ERC Grant Agreement number 336480 and from the ARC grant for Concerted Research Actions financed by the Wallonia-Brussels Federation. DLP acknowledges support from the Royal Society in the form of a Wolfson Merit award and STFC through the Warwick consolidated grant. This work was also partially supported by a grant from the Simons Foundation (PI Queloz, ID 327127). LM acknowledges support from the Italian Minister of Instruction, University and Research (MIUR) through FFABR 2017 fund. LM acknowledges support from the University of Rome Tor Vergata through "Mission: Sustainability 2016" The Aristarchos telescope is operated on Helmos Observatory by the Institute for Astronomy, Astrophysics,

Space Applications and Remote Sensing of the National Observatory of Athens. ACC acknowledges support from the Science and Technology Facilities Council (STFC) consolidated grant number ST/R000824/1. DJAB acknowledges support from the UK Space Agency (UKSA). TRAPPIST-

South is a project funded by the Belgian Fonds (National) de la Recherche Scientifique (F.R.S.-FNRS) under grant FRFC 2.5.594.09.F. TRAPPIST-North is a project funded by the University of Liège, in collaboration with Cadi Ayyad University in Marrakech (Morocco). GD acknowledges support from CONICYT project Basal AFB-170002.

REFERENCES

- Adams, F. C., & Laughlin, G. 2006, The Astrophysical Journal, 649, 1004
- Bakos, G. Á. 2018, Handbook of Exoplanets, 957967, doi: 10.1007/978-3-319-55333-7_111
- Bakos, G. Á., Kovács, G., Torres, G., et al. 2007, ApJ, 670, 826, doi: 10.1086/521866
- Baranne, A., Queloz, D., Mayor, M., et al. 1996, Astronomy and Astrophysics Supplement, 119, 373
- Barbary, K. 2016, The Journal of Open Source Software, 1
- Barkaoui, K., Burdanov, A., Hellier, C., et al. 2019, Astronomical Journal, 157, 43
- Batalha, N. M. 2014, Proceedings of the National Academy of Sciences, 111, 12647
- Bertin, E., & Arnouts, S. 1996, Astronomy and Astrophysics Supplement, 117, 393
- Boisse, I., Eggenberger, A., Santos, N. C., et al. 2010, Astronomy and Astrophysics, 523, A88
- Borucki, W. J., Koch, D., Basri, G., et al. 2010, Science, 327, 977 Bouchy, F., Isambert, J., Lovis, C., et al. 2009, in EAS Publications Series, ed. P. Kern, Vol. 37, 247
- Boumis, P., Pollacco, D., Steele, I., et al. 2010, in Astronomical
 Society of the Pacific Conference Series, Vol. 424, 9th
 International Conference of the Hellenic Astronomical Society,
 ed. K. Tsinganos, D. Hatzidimitriou, & T. Matsakos, 426
- Burdanov, A., Delrez, L., Gillon, M., & Jehin, E. 2018, Handbook of Exoplanets, 10071023, doi: 10.1007/978-3-319-55333-7_130
- Cébron, D., Le Bars, M., Le Gal, P., et al. 2013, Icarus, 226, 1642, doi: 10.1016/j.icarus.2012.12.017
- Chabrier, G., Baraffe, I., Leconte, J., Gallardo, J., & Barman, T. 2009, in American Institute of Physics Conference Series, Vol. 1094, 15th Cambridge Workshop on Cool Stars, Stellar Systems, and the Sun, ed. E. Stempels, 102–111, doi: 10.1063/1.3099078
- Charbonneau, D., Brown, T. M., Latham, D. W., et al. 2000, The Astrophysical Journal, 529, L45
- Choi, J., Dotter, A., Conroy, C., et al. 2016, The Astrophysical Journal, 823, 102
- Ciceri, S., Mancini, L., Southworth, J., et al. 2013, Astronomy and Astrophysics, 557, A30
- Ciceri, S., Mancini, L., Southworth, J., et al. 2013, Astronomy and Astrophysics, 557, A30, doi: 10.1051/0004-6361/201321669

- Collier Cameron, A., Bouchy, F., Hébrard, G., et al. 2007a, Monthly Notices of the Royal Astronomical Society, 375, 951
- Collier Cameron, A., Pollacco, D., Street, R. A., et al. 2006, Monthly Notices of the Royal Astronomical Society, 373, 799
- Collier Cameron, A., Wilson, D. M., West, R. G., et al. 2007b, Monthly Notices of the Royal Astronomical Society, 380, 1230
- Craig, M. W., Crawford, S. M., Deil, C., et al. 2015, Astrophysics Source Code Library, 1510.007, 393
- Cumming, A., Butler, R. P., Marcy, G. W., et al. 2008, Publications of the Astronomical Society of the Pacific, 120, 531
- de Wit, J., Lewis, N. K., Knutson, H. A., et al. 2017, ApJL, 836, L17, doi: 10.3847/2041-8213/836/2/L17
- Delrez, L., Gillon, M., Queloz, D., et al. 2018, ArXiv e-prints, 1806.11205
- Dotter, A. 2016, The Astrophysical Journal Supplement Series, 222. 8
- Doyle, A. P., Smalley, B., Maxted, P. F. L., et al. 2013, Monthly Notices of the Royal Astronomical Society, 428, 3164
- Eastman, J. 2017, Astrophysics Source Code Library
- Eastman, J. D., Rodriguez, J. E., Agol, E., et al. 2019, arXiv e-prints, 1907.09480
- Faedi, F., Pollacco, D., Barros, S. C. C., et al. 2013, Astronomy and Astrophysics, 551, A73
- Feinstein, A. D., Montet, B. T., Foreman-Mackey, D., et al. 2019, PASP, 131, 094502, doi: 10.1088/1538-3873/ab291c
- Ford, E. B. 2006, The Astrophysical Journal, 642, 505
- Fortney, J. J., Marley, M. S., & Barnes, J. W. 2007, The Astronomical Journal, 659, 1661
- Gaia Collaboration, Brown, A. G. A., Vallenari, A., et al. 2018, ArXiv e-prints, 1804.09365
- Gaia Collaboration, Prusti, T., de Bruijne, J. H. J., et al. 2016, Astronomy and Astrophysics, 595, A1
- Gardner, J. P., Mather, J. C., Clampin, M., et al. 2006, Space Science Reviews, 123, 485
- Gauza, B., Béjar, V. J. S., Rebolo, R., et al. 2015, Monthly Notices of the Royal Astronomical Society, 452, 1677, doi: 10.1093/mnras/stv1350
- Gelman, A., Carlin, J. B., Stern, H. S., et al. 2003, Bayesian Data Analysis, 2nd edn. (Chapman & Hall)
- Gibson, N. P., Pollacco, D., Simpson, E. K., et al. 2008, Astronomy and Astrophysics, 492, 603, doi: 10.1051/0004-6361:200811015

- Gillon, M. 2018, Nature Astronomy, 2, 344
- Gillon, M., Anderson, D. R., Collier-Cameron, A., et al. 2013, Astronomy and Astrophysics, 552, A82
- Gillon, M., Jehin, E., Magain, P., et al. 2011, EPJ Web of Conferences, 11, 06002
- Gillon, M., Triaud, A. H. M. J., Demory, B.-O., et al. 2017, nature, 542, 456
- Grubbs, F. E. 1950, Ann. Math. Statist., 21, 27, doi: 10.1214/aoms/1177729885
- Hébrard, G., Almenara, J. M., Santerne, A., et al. 2013, Astronomy and Astrophysics, 554, A114
- Hellier, C., Anderson, D. R., Bouchy, F., et al. 2018, Monthly Notices of the Royal Astronomical Society, 482, 1379
- Hellier, C., Anderson, D. R., Cameron, A. C., et al. 2016, Monthly Notices of the Royal Astronomical Society, 465, 3693
- Henry, G. W., Marcy, G. W., Butler, R. P., et al. 2000, The Astrophysical Journal, 529, L41
- Howell, S. B., Sobeck, C., Haas, M., et al. 2014, Publications of the Astronomical Society of the Pacific, 126, 398
- Jehin, E., Gillon, M., Queloz, D., et al. 2011, The Messenger, 145, 2
- Jehin, E., Gillon, M., Queloz, D., et al. 2018, The Messenger, 174, 2, doi: 10.18727/0722-6691/5105
- Jódar, E., Pérez-Garrido, A., Díaz-Sánchez, A., et al. 2013, Monthly Notices of the Royal Astronomical Society, 429, 859, doi: 10.1093/mnras/sts382
- Kirk, J., López-Morales, M., Wheatley, P. J., et al. 2019, AJ, 158, 144, doi: 10.3847/1538-3881/ab397d
- Kovács, G., Zucker, S., & Mazeh, T. 2002, Astronomy and Astrophysics, 391, 369
- Labadie, L., Rebolo, R., Femenía, B., et al. 2010, in Society of Photo-Optical Instrumentation Engineers (SPIE) Conference Series, Vol. 7735, Ground-based and Airborne Instrumentation for Astronomy III, 77350X, doi: 10.1117/12.857998
- Lam, K. W. F., Faedi, F., Brown, D. J. A., et al. 2016, Astronomy and Astrophysics, 599, A3
- Laughlin, G., Deming, D., Langton, J., et al. 2009, Nature, 457, 562, doi: 10.1038/nature07649
- Laughlin, G., & Lissauer, J. J. 2015, arXiv e-prints, arXiv:1501.05685. https://arxiv.org/abs/1501.05685
- Lewis, N., Showman, A. P., Fortney, J. J., Knutson, H., & Marley, M. S. 2013, in American Astronomical Society Meeting Abstracts, Vol. 222, American Astronomical Society Meeting Abstracts, 302.02
- Lopez, E. D., & Fortney, J. J. 2016, The Astrophysical Journal, 818, 4
- Maxted, P. F. L., Serenelli, A. M., & Southworth, J. 2015, Astronomy and Astrophysics, 575, A36
- Mayor, M., Marmier, M., Lovis, C., et al. 2011, ArXiv e-prints, 1109.2497

- McCormac, J., Skillen, I., Pollacco, D., et al. 2014, Monthly Notices of the Royal Astronomical Society, 438, 3383
- Murga, G., Oscoz, A., López, R., et al. 2014, in Society of Photo-Optical Instrumentation Engineers (SPIE) Conference Series, Vol. 9147, Proc. SPIE, 91476Q, doi: 10.1117/12.2057127
- Oscoz, A., Rebolo, R., López, R., et al. 2008, in Society of Photo-Optical Instrumentation Engineers (SPIE) Conference Series, Vol. 7014, Ground-based and Airborne Instrumentation for Astronomy II, 701447, doi: 10.1117/12.788834
- Pascale, E., Bezawada, N., Barstow, J., et al. 2018, in Society of Photo-Optical Instrumentation Engineers (SPIE) Conference Series, Vol. 10698, Proc. SPIE, 106980H, doi: 10.1117/12.2311838
- Pepe, F., Bouchy, F., Mayor, M., et al. 2017, Handbook of Exoplanets, Edited by Hans J. Deeg and Juan Antonio Belmonte (Springer Reference Works), 190
- Pepe, F., Mayor, M., Galland, F., et al. 2002, Astronomy and Astrophysics, 388, 632
- Pepper, J., Pogge, R. W., DePoy, D. L., et al. 2007, Publications of the Astronomical Society of the Pacific, 119, 923
- Perruchot, S., Kohler, D., Bouchy, F., et al. 2008, in Society of Photo-Optical Instrumentation Engineers (SPIE) Conference Series, Vol. 7014, Ground-based and Airborne Instrumentation for Astronomy II, 70140J
- Pollacco, D. L., Skillen, I. Collier Cameron, A., et al. 2006, Publications of the Astronomical Society of the Pacific, 118, 1407
- Queloz, D., Anderson, D. R., Collier Cameron, A., et al. 2010, Astronomy and Astrophysics, 517, L1
- Queloz, D., Henry, G. W., Sivan, J. P., et al. 2001, Astronomy and Astrophysics, 379, 279
- Queloz, D., Mayor, M., Weber, L., et al. 2000, Astronomy and Astrophysics, 354, 99
- Rauer, H., Aerts, C., Cabrera, J., & PLATO Team. 2016, Astronomische Nachrichten, 337, 961, doi: 10.1002/asna.201612408
- Ribas, I., & Miralda-Escudé, J. 2007, A&A, 464, 779, doi: 10.1051/0004-6361:20065726
- Ricker, G. R., Winn, J. N., Vanderspek, R., et al. 2015, Journal of Astronomical Telescopes, Instruments and Systems, 1, 014003
- Ricker, G. R., Winn, J. N., Vanderspek, R., et al. 2015, Journal of Astronomical Telescopes, Instruments, and Systems, 1, 014003, doi: 10.1117/1.JATIS.1.1.014003
- Salz, M., Schneider, P. C., Czesla, S., & Schmitt, J. H. M. M. 2016, A&A, 585, L2, doi: 10.1051/0004-6361/201527042
- Schanche, N., Collier Cameron, A., Hébrard, G., et al. 2019, Monthly Notices of the Royal Astronomical Society, 483, 5534
- Schlafly, E. F., & Finkbeiner, D. P. 2011, The Astrophysical Journal, 737, 103

- Schlegel, D. J., Finkbeiner, D. P., & Davis, M. 1998, The Astrophysical Journal, 500, 525
- Smalley, B., Anderson, D. R., Collier-Cameron, A., et al. 2012, Astronomy and Astrophysics, 547, A61
- Southworth, J., Hinse, T. C., Burgdorf, M., et al. 2014, Monthly Notices of the Royal Astronomical Society, 444, 776
- Southworth, J., Hinse, T. C., Jørgensen, U. G., et al. 2009, Monthly Notices of the Royal Astronomical Society, 396, 1023
- Steele, I. A., Bates, S. D., Gibson, N., et al. 2008, in Society of Photo-Optical Instrumentation Engineers (SPIE) Conference Series, Vol. 7014, Proc. SPIE, 70146J, doi: 10.1117/12.787889
- Stetson, P. B. 1987, Publications of the Astronomical Society of the Pacific, 99, 191, doi: 10.1086/131977
- Tamuz, O., Mazeh, T., & Zucker, S. 2005, Monthly Notices of the Royal Astronomical Society, 356, 1466
- Tody, D. 1986, in Society of Photo-Optical InstrumentationEngineers (SPIE) Conference Series, Vol. 627, Proc. SPIE, ed.D. L. Crawford, 733, doi: 10.1117/12.968154

- Tody, D. 1986, in Proceedings of the Meeting, Tucson, AZ, March
 4-8, 1986, Vol. 627, Instrumentation in astronomy VI, ed. D. L.
 Crawford (Bellingham, WA: Society of Photo-Optical
 Instrumentation Engineers (SPIE) Conference Series), 733
- Tody, D. 1993, in Astronomical Society of the Pacific Conference Series, Vol. 52, Astronomical Data Analysis Software and Systems II, ed. R. J. Hanisch, R. J. V. Brissenden, & J. Barnes, 173
- Weiss, A., & Schlattl. 2008, Astrophysics and Space Science, 316, 99
- Wheatley, P. J., West, R. G., Goad, M. R., et al. 2017, Monthly Notices of the Royal Astronomical Society
- Winn, J. N. 2010, Exoplanet Transits and Occultations (University of Arizona Press), 55–77