

# An overview of the foundations sector in Belgium

ERNOP International Conference Riga, Latvia

**Amélie Mernier** 

Centre for Social Economy, HEC-ULg Management School

July 11, 2013



### Outline

- Introduction
- Foundations in the world
- State of knowledge in Belgium
- Belgian environment
- Evolution of the sector
- Continuum: from private to public interest
- Conclusion

#### Introduction

- Foundations as central philanthropic actor
- In Europe:
  - Great variety and diversity
  - Few available detailed statistic
- This paper:
  - State of knowledge in Belgium
  - First attempt to collect available data (2011)
  - Complete landscape & Identification of the main trends

#### Foundations in the world (1/2)

- Definition differs cross-nationally
- EFC definition:
  - Separately-constituted non-profit body
  - Own reliable resource of income
  - Own governing board
  - Public benefit purpose
- Private purpose: preserve family heritage, take care of a disabled child,...



### Foundations in the world (2/2)

- Typology (Anheier, 2007):
  - Way of acting: grant-making, operating, mixed
  - Type of founders: individual, family, corporate, community, government-supported

#### • Seven roles (Anheier, 2007):

- Complementarity
- Substitution
- Redistribution
- Innovation
- Promotion of a fairer society
- Preservation of tradition and culture
- Promotion of pluralism



Author Y	/ear Title	Туре	Perspective
Marée et Mousny	2001 Foundations in Europe	Report	National and
			international
Anheier	2001 Foundations in Europe. A comparative perspective	Journal article	Internationa
Pirotte	2003 Les fondations belges d'utilité publique : entre permanence et changements	Thesis in sociology	National
Heuschen 16 studies	2003 La forêt derrière l'arbre. Analyse sociologique exploratoire des fondations belges	Thesis in sociology	National
10 3100103		King Baudouin Foundation and	
Develtere et al.	2004 Foundation in Belgium	European Foundation Centre	National
2 lead	ling field actors	report	
Develtere et al.	2004 Les fondations en Belgique. Profil du secteur	King Baudouin Foundation report	National
Marée et al.	2005 Le secteur associatif en Belgique. Une analyse quantitative et qualitative	King Baudouin Foundation report	National
European Foundation Centre	International or national 2005 Foundation facts & figures across the EU- Associating private wealth for public benefit	Report	Internationa
European Foundation Centre	The role of foundations and the non-profit sector in 2005 boosting R&D investment	Report	Internationa
Gijselinckx and Develtere	2006 Foundations in motion	King Baudouin Foundation report	National
Pirotte	2007 Country analysis: Belgium	Journal article	National and international
Anheier	2007 Country analysis: Beigium Mainly on public b 2007 Nonprofit Organizations. Theory, management, policy. Chapter 14 Foundations	Book	Internationa
Gijselinckx et al.	2008 Les fondations en Belgique. Profil du secteur	date. 2007 (Survey)	National
Marée et al.	2008 Les associations en Belgique. Une analyse quantitative qualitative du secteur	King Baudouin Foundation report	National
Gijselinckx	Foundations: catalysts of social change, innovation and 2008 civic action? A critical realist conceptualization and empirical analysis of the Belgian sector of foundations	Conference Paper	National
Cantegreil et al.	2009 Understanding European research foundations	European Foundation Centre report	Internationa

# State of knowledge

- Last update 2007 (survey-based)
- Mainly operating or mixed foundations
- Mainly individuals as founder
- Heterogeneous sector
- Complementary role of the state
- Innovation role
- 362 public benefit foundations
- Estimation of 300 private foundations (1/5 with public purpose)



### Institutional environment (1/2)

- Origin: freedom of association
- May 2, 2002 amendment of June 27, 1921 law
  - Denomination change
  - Protection of « foundation » appelation
  - 3 sizes (employees, assets and revenues)
  - Additional objectives for public benefit foundation (cultural, philosophical, philanthropic, religious, scientific, artistic and pedagogic)
  - Private foundation status



#### Institutional environment (2/2)

#### **Public benefit foundations**

- Public purpose (Agreement of Ministry of Justice)
- More advantageous tax exemption
- Accounting requirement: clerk of court office

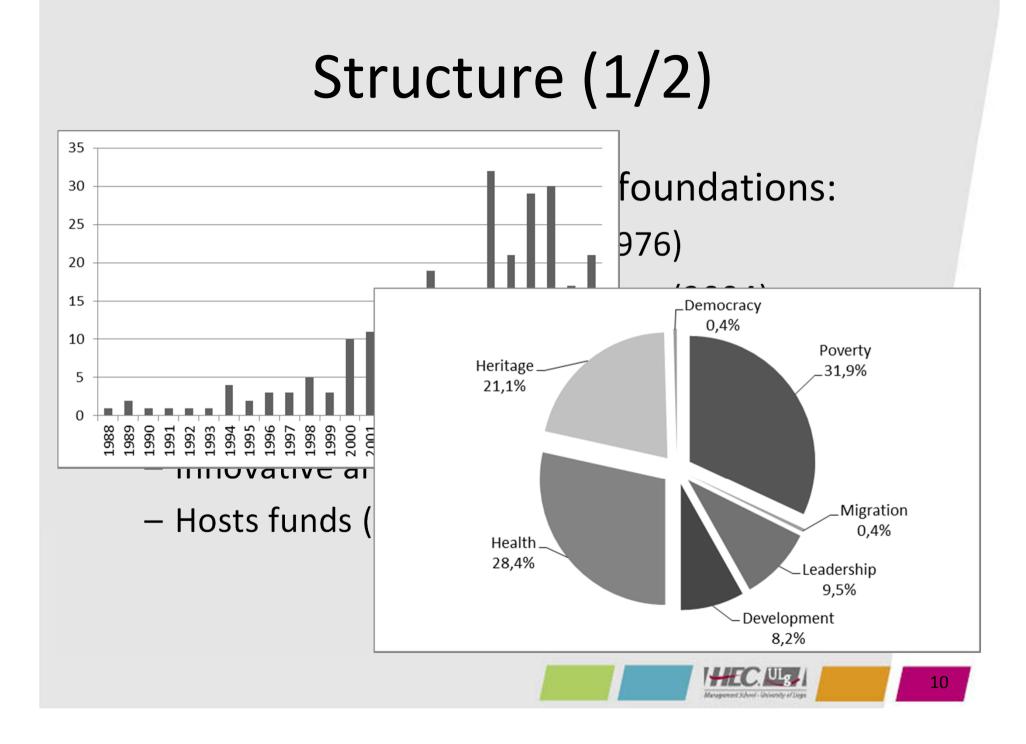
Few controls: coercive capacity of May 2, 2002 law?

#### **Private foundations**

Private purpose
 (Not excluded public interest goal)

 Accounting requirement: National Bank of Belgium (big and very big) and clerk of court office





## Structure (2/2)

- Belgian Network of Foundations (2004)
  - KBF as one of the founders
  - Strengthen identity and legitimacy of the foundation
  - 84 members in 2011
    - 67 public benefit foundations
    - 67% in Brussels



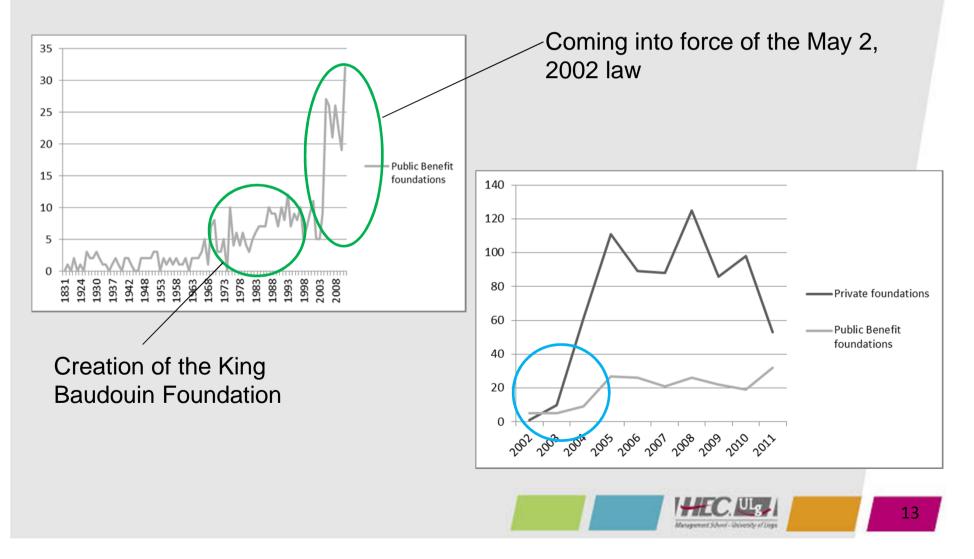
# Evolution of the sector (1/5)

- No complete and centralized database
  - Split of the data on social economy
  - Size of the foundation
  - Limited information without survey
- At the end of 2011
  - 488 public benefit foundations (362 in 2007)
  - 4,4 public benefit foundations/100,000 inhabitant
    (3,3 in 2001)
  - 725 private foundations



#### Evolution of the sector (2/5)

• Year of creation

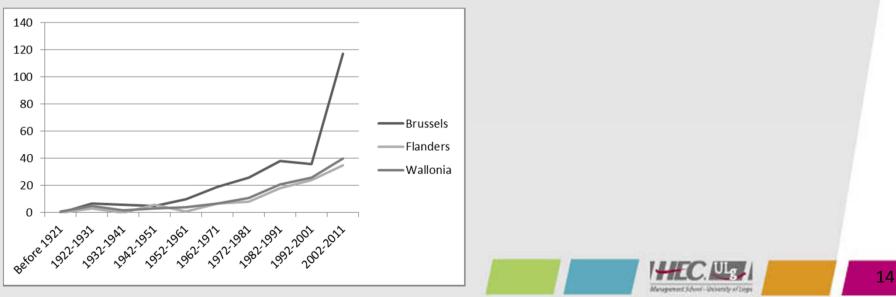


# Evolution of the sector (3/5)

#### • By region

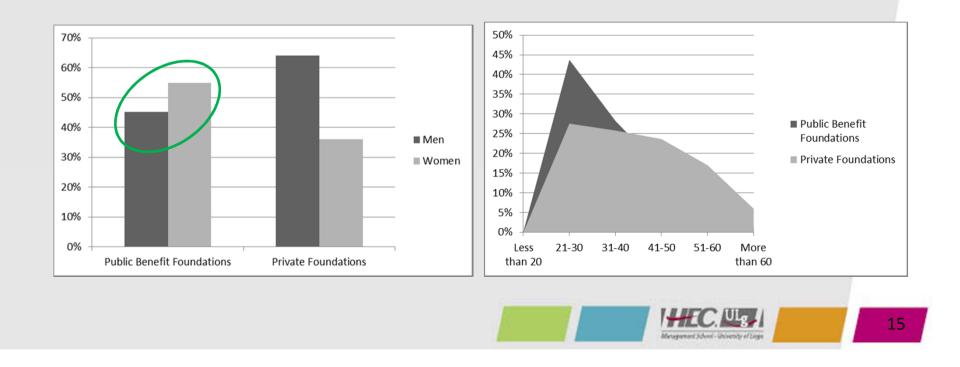
Repartition	Brussels	Flanders	Wallonia
Public benefit foundations	55%	21%	24%
Private foundations	34%	50%	16%
Total	43%	38%	19%
By 100,000 inhabitants	Brussels	Flanders	Wallonia
Public benefit foundations	23,40	1,60	3,40
Private foundations	21,80	5,70	3,10

#### Number of public benefit foundations created each year



# Evolution of the sector (4/5)

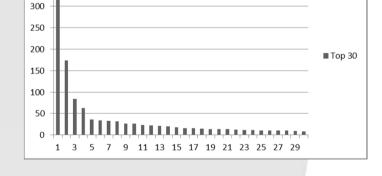
- Employment
  - Public benefit foundations: estimation of 10.000 FTE
  - Private foundations (Wallonie-Brussels):600 FTE
- Gender & Age Pyramid (W & B)



### Evolution of the sector (5/5)

#### • Top 15 (National Bank of Belgium)

2011 Range	Name	Legal status	Total assets 2011
1	Fondation Roi Baudouin	Public utility	361.561.911
2	Fonds de la recherche scientifique	Public utility	173.554.946
3	SMartBe	Private	84.627.457
4	Fondation contre le cancer	Public utility	62.924.892
5	Donchestichting Kempen	Private	35.859.510
6	Fondation Francqui	Public utility	33.739.660
7	Antwerp World Diamond Centre	Private	32.360.837
8	Solidaris Immo	Public utility	31.404.373
9	Centre Neurologique William Lennox	Public utility	26.750.170
10	Stichting Museum Moffarts	Public utility	26.632.508
11	Fondation Jean-François Peterbroeck	Private	23.444.597
12	Fondation Chimay- Wartoise	Public utility	22.542.425
13	Fondation Marguerite-Marie Delacroix	Public utility	21.232.858
14	Vlaamse Interuniversitaire Raad	Public utility	20.087.914
15	IMEC International	Private	17.861.837
Total	Private Foundations	40%	194.154.238
	Public Utility Foundations	60%	780.431.657
			07/ 595 905



974.585.895

400 350

# Continuum: from private to public interest (1/2)

- Public benefit foundation:
  - Societal issue recognized as public interest
  - Non-profit theories applicable
- Private foundation:
  - Border for a purely private interest?
  - Social Economy: Collective versus individual strategy
- Existence of two legal statutes:
  - Gui (1991): public versus mutual benefit
  - Private foundation: donor/donor

# Continuum: from private to public interest (2/2)

- Typology of the private foundations in Belgium
- Historical analysis: from private to public benefit foundation
- Continuum: social legitimacy, impact on
  - governance
  - financing mode
  - nature of activities



#### Conclusion & future research

• What? This paper: most recent view of the foundations sector in Belgium

• Why?

Existence of two legal status (Gui, 1991)

- Public Benefit foundations: public benefit
- Private foundations: mutual benefit

Continuum: from private to public interest

• How? Size of the sector, international perspective (Blickenstorfer, 2012)

#### Thank you for your attention. amernier@ulg.ac.be

